

# MFG-2000 Series

**Multi-Channel Function Generator** 

# **FEATURES**

- Maximum Five Output Channels
  - \* 2 Equivalent Performance Arbitrary Channels Frequency : 1μHz~10/20/30/60/200MHz
  - \* RF Channel Frequency (FG/ARB/MOD): 160/320MHz
  - \* Pulse Generator Frequency: 25MHz
  - \* Power Amplifier: Low Frequency, 5Hz~100kHz,20dB/20W(limited by current setting)
- True Point by Point Output Arbitrary Waveform Function: MFG-2220HM Sample Rate: 250MSa/s, Repetition Rate: 125MHz; Other models Sample Rate: 200MSa/s, Repetition Rate: 100MHz, 14-bit Resolution, 16k Points Memory Depth
- Earth Ground Isolation Design Among I/O Terminals and Instrument Chassis (MFG-2220HM Excluded)
- Frequency Counter: 150MHz, 8-bit Frequency Resolution
- AM/FM/PM/ASK/FSK/PSK/SUM/PWM Modulation
- Built-in Medical and Automotive Electronic Waveforms
- USB Host/USB Device/LAN (MFG-22XX only)
- 4.3 Inch TFT Color Display



GW Instek rolls out the MFG-2000 series multi-channel function generator, which has up to 5 simultaneous output channels, including CH1 and CH2 equivalent performance dual channel arbitrary function generator with the maximum 200MHz for both channels; RF signal generator, a standard AFG, which produces the maximum 320MHz sine wave and various modulation RF signals; pulse generator, whose frequency reaches 25MHz; power amplifier, which is ideal for audio range. The above-mentioned five different functionality channels are separately or totally allocated on 11 models, which extend from the basic single-channel AFG with pulse generator models to five-channel models so as to satisfy various educational and industrial applications.


The AFG channel of the MFG-2000 series outputs sine, square, and triangle, etc. The series features true point by point output arbitrary aveform characteristics of 200MSa/s sample rate, 100MHz waveform repetition rate, 14-bit resolution, and 16k points memory depth. The MFG-2220HM offers up to 250MSa/s sample rate and 125MHz repetition rate. Some models provide various modulation methods such as AM/FM/PM/FSK /PWM. Sweep, Burst, Trigger, 150MHz Frequency Counter and 25MHz pulse generator are also available for some models. Synchronized dual channel models provide correlated functions, including synchronization, delay, sum, and coupling. RF signal generator, a complete AFG signal source (including ARB), features various modulations, Sweep, and digital modulations such as ASK and PSK and its sine wave frequency is up to 320MHz. A full-function pulse generator with 25 MHz is equipped to all models and its pulse width, rise edge time, fall edge time are adjustable that can be applied as trigger signals. Independent input/output power amplifier with 20W, 20dB, 5Hz~100KHz bandwidth, and distortion less than 0.1% can be applied to the audio application.

The overall design of the MFG-2000 series (MFG-2220HM excluded) is earth ground isolation among output/input terminals and instrument chassis that can only be found in high-level signal sources. The output channels can sustain maximum isolation voltage up to  $\pm 42$ Vpk (DC+ AC peak value) to earth ground that is ideal for floating circuit tests. Multi-unit outputs can be executed without factoring in grounding reference issue. There is no additional isolation requirement for experiments such as "full-wave rectification" and "voltage doubler" which are easy and safe. An external power supply can bring up the DC bias voltage to  $\pm 42$ Vpk to meet the requirements of higher DC bias voltage such as automotive and educational applications.

The AFG of the MFG-2000 series collocating with AWES (Arbitrary Waveform Editing Software) allows users to easily and quickly edit arbitrary waveforms. DWR (Direct Waveform Reconstruction) allows users to collocate with GDS series digital oscilloscopes to retrieve waveforms and upload them to arbitrary generator to achieve direct waveform reconstruction. 102 built-in waveforms allow users to edit arbitrary waveforms and to output the whole segment or divided segments.

With the multi-functionality channels, the MFG-2000 series provides different industrial sectors with special dual channel waveforms, IQ modulation signals, low-frequency vibration simulation, automotive sensors, AM/FM broadcast signals, PWM motor or fan control signals, pulse synchronized signals, pulse noise, audio circuit or devices such as speaker tests. The series is ideal for various fields, including scientific research, education, research and development, production and quality control.

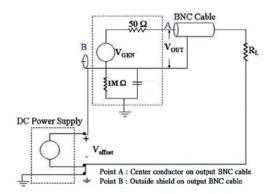
The MFG-2000 series can maximally and simultaneously output five functional channels. The functionalities of each channel are as follows:



\* ASK, PSK are standard equipped in MFG-2220HM

## PANEL INTRODUCTION





Connection diagram for MFG connecting with a power supply to increase D.C. bias voltage to ±42Vpk (DC+ AC peak value).

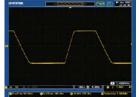
Output channels, synchronization and modulation input/output connector grounding are isolated from instrument chassis. These connectors can sustain maximum isolation voltage up to  $\pm 42 \text{Vpk}$  (DC+ AC peak value) to earth ground that is ideal for floating circuit tests. Multi-unit outputs can be executed without factoring in grounding reference issue.

The built-in DC bias voltage of the MFG-2000 series can be applied on various waveforms. The DC bias voltage is  $\pm 5$ V under 50 ohm load. An external power supply can be used to bring up the DC bias voltage to  $\pm 42$ Vpk (DC+ AC peak value) for higher DC bias applications.


(\* MFG-2220HM excluded)

### B. PULSE GENERATOR





# C. RF SIGNAL GENERATOR

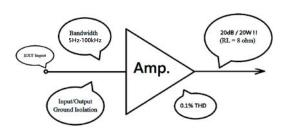


Each model of the series has a built-in pulse generator and its output frequency reaches 25 MHz. Users can set pulse width, duty cycle, rise edge time, and fall edge time to support trigger signal.

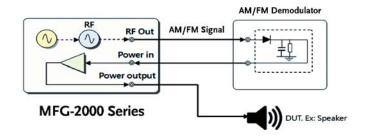
The pulse width can be fine-tuned to the minimum of 20ns and the leading/trailing edge times can be set independently to the minimum of 10ns.

RF signal generator is a full function AFG signal source. Identical to CH1/CH2, it can output sine, square, ramp, pulse, noise, etc. Its sine wave frequency reaches 160MHz or 320MHz. And its true point by point output arbitrary waveform function supports 200 MHz sample rate, 100MHz waveform repetition rate, 14 bit resolution, 16k point memory depth, frequency sweep and various modulation methods such as AM/FM/PM/FSK/PWM/PSK/ASK. RF signal generator can be applied as a high frequency arbitrary waveform generator, simulated signals of analog or digital broadcast stations or carrier signals of local oscillator.

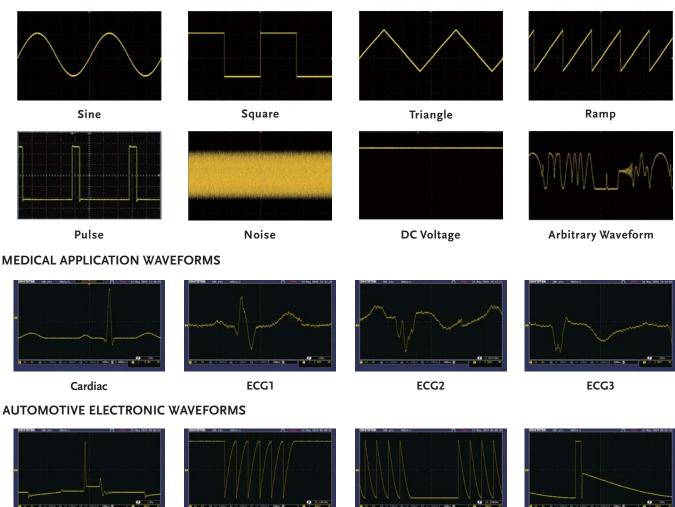
#### D. POWER AMPLIFIER



20W/20dB power amplifier, which has a bandwidth of 5Hz~100kHz and less than 0.1% distortion. The low frequency power amplifier can be applied as an audio amplifier or a driver amplifier for piezoelectric components (collocating with an impedance transformer, 20W output) and conducts power component characteristics tests, magnetization characteristics tests (B-H curve) of magnetic materials such as ferrite and amorphous materials (collocating with an impedance transformer, 20W output)



Users can connect a speaker with the low frequency power amplifier of the MFG-2000 series to realize various physics experiments.



There are standard waveforms for the series such as sine, square, triangle, ramp, pulse, noise, DC voltage. In addition, 102 built-in waveforms, including medical application waveforms and

ISO7637-2 TP3A

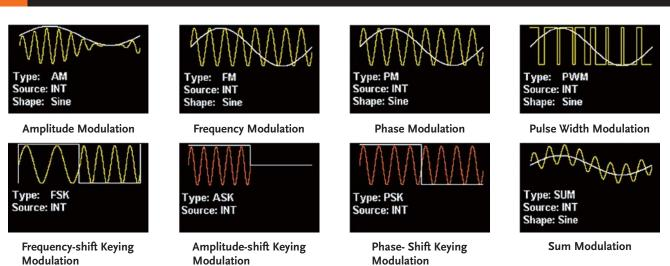
# ISO7637-2 TP3B

ISO7637-2 TP2B

commonly used automotive electronic waveforms allow users to easily select desired waveforms.

# **VARIOUS MODULATION FUNCTION**

Ignition




The series supports AM, FM, PM, FSK, PWM and SUM modulation. RF channel not only has the above-mentioned modulation capabilities but also supports advanced modulations such as ASK

and PSK Modulation. The most modulation sources can be internal or external. Applications include communications systems' base band, motor control and light adjustment.

# G. SWEEP FUNCTION

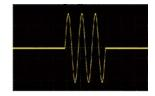




The series supports frequency sweep that can also integrate other functions, including linear/logarithm and INT/EXT/Manual trigger to meet various application requirements. Frequency sweep carries out tests on the frequency response of electronic components such as filter and low frequency amplifier.

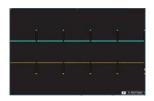
# H. BURST FUNCTION



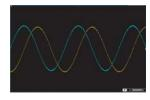


The series supports N-period or gated trigger. Phase angle, duration time, frequency, waveform infinite can be adjusted to meet non-continuous output applications.


# THE OUTPUT CORRELATED FUNCTIONS OF EQUIVALENT PERFORMANCE DUAL CHANNEL







Sine and Cosine Signal



**Square Wave Phase Setting** 

The CH1 and CH2 of MFG-2220HM/2230M/2260M/2260MFA/2260MRA can be applied separately. These two channels provide four correlated functions, including sum, coupling, tracking and phase.

- \* The coupling function allows users to freely set ratio and offset values for frequency and amplitude of both channels to realize that all parameters are simultaneously effective for both channels. The measurement of the Third-Order Intercept Point for an amplifier and the simulations of two different frequency oscillators outputting signals are two applied examples for coupling function.
- \* The tracking function can produce 180 degree phase offset differential signals with same frequency and amplitude.
- \* The phase function allows users to freely set phase parameters for both channels such as sine wave, cosine wave, and square wave signals.
- \* The sum modulation function can sum up two signals into one and output this signal via one channel. One of the related applications is to sum up sine waveform and noise to execute speaker distortion tests.

# FOUR METHODS TO OBTAIN ARBITRARY WAVEFORMS



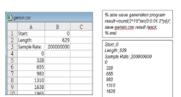
### **Front Panel Operation**

Via single unit's panel, arbitrary waveforms can be selected, edited, stored, recalled, output, triggered from 102 built-in waveforms.




**Direct Waveform Reconstruction** 

Collocate with GDS series digital oscilloscopes to retrieve waveforms and upload them to arbitrary generator to achieve direct waveform reconstruction. (DSO LINK is only for MFG-22XX Series)



### **CSV File Upload**

Support CSV file upload produced by MATLAB and Excel.



#### **Arbitrary Waveform Editing PC Software**

Use AWES to edit complex waveforms. The software supports waveform mathematical operation. The waveform series includes Uniform Noise, Gaston Noise, Rayleigh Noise, various digital codes such as non zero code, Manchester and RS-232, etc.

# MULTI-CHANNEL SYNCHRONIZED PHASE OPERATION



MFG-2220HM features reference input and reference output interfaces. Users can drive up to four MFG-2220HM units through the reference input and reference output interfaces to achieve eight-channels of phase synchronous outputs. (\*MFG-2220HM only)

SPECIFICATION:	S								
	CH1 (Function With ARB)	CH (Function)		25MHz Pulse Generator	RF Generator (Function With ARB)	Power Amplifier	Modulation/Sweep/ Burst/Frequency Counter		
MFG-2110	• 10MHz			•					
MFG-2120	• 20MHz			•					
MFG-2120MA	● 20MHz			•		•	•		
MFG-2130M	• 30MHz			•			•		
MFG-2160MF				•	• 160MH-		•		
	• 60MHz			•	● 160MHz				
MFG-2160MR	• 60MHz				● 320MHz		_		
MFG-2230M	• 30MHz	• 30		•			•		
MFG-2260M	● 60MHz	• 60		•			•		
MFG-2260MFA	● 60MHz	• 60	MHz	•	● 160MHz	•	•		
MFG-2260MRA	● 60MHz	• 60	MHz	•	● 320MHz	•	•		
MFG-2220HM	● 200MHz ● 200		MHz	•			•		
CH1/CH2	- I I								
WAVEFORMS	Standard			are, Triangle, Ramp, Pu	lse, Noise				
ARBITRARY FUNCTIONS	Arb Function Sample Rate Repetition Rate Waveform Length Amplitude Resolution Non-volatile Memory User-defined Output Section		Built-in 200 MSa/s; MFG-2220HM:250MSa/s 100MHz; MFG-2220HM:125MHz 16k points 14 bits 10sets 16k points(1) From point 2 ~ 16384						
FREQUENCY	Range		MFG-222	MFG-2220HM:Sine:200MHz(Max.);Square:60MHz(Max.);Triangle,Ramp:5MHz;Others:Sine:60MHz(Max.)					
CHARACTERISTICS	Resolution Accuracy Stability Aging Tolerance		Square:25MHz(Max.);Triangle,Ramp:1MHz 1						
OUTPUT CHARACTERISTICS (2)	Amplitude Range  Accuracy Resolution Flatness		$\label{eq:local_problem} \begin{split} &\text{ImVpp} \sim 10  \text{Vpp}  (\text{into}  50  \pmb{\Omega})  ;  2\text{mVpp} \sim 20  \text{Vpp}  (\text{open-circuit}) \\ &\text{MFG-2220HM} : 1\text{mVpp} \sim 10  \text{Vpp}  \underline{\leq} 20\text{MHz}  ;  1\text{mVpp} \sim 5  \text{Vpp}  \underline{\leq} 70\text{MHz}  ;  1\text{mVpp} \sim 2  \text{Vpp}  \underline{\leq} 120\text{MHz}  ; \\ &1\text{mVpp} \sim 10  \text{Vpp}  \underline{\leq} 200\text{MHz}  (\text{into}  50  \pmb{\Omega}) \\ &\pm 2\%  \text{of setting}  \pm 1  \text{mVpp}  (\text{at}  1  \text{kHz/into}  50  \pmb{\Omega}  \text{without DC offset}) \\ &0.1\text{mV or}  4  \text{digits} \\ &\pm 1\%   (0.1\text{dB})  \underline{\leq} 10\text{MHz}  ;  \pm 3\%   (0.3\text{dB})  \underline{\leq} 50  \text{MHz}  ;  \pm 16\%   (1.5\text{dB})  \underline{\leq} 60\text{MHz}   (\text{sinewave relative to} \\ &1  \text{kHz/into}  50  \pmb{\Omega}),  \text{MFG-2220HM:}  \pm 1\%    (0.1\text{dB})  \underline{\leq} 10\text{MHz};  \pm 2\%   (0.2\text{dB})  \underline{\leq} 60\text{MHz}  \\ &\pm 4\%   (0.4\text{dB})  \underline{\leq} 100\text{MHz};  \pm 8\%   (0.8\text{dB})  \underline{\leq} 160\text{MHz};  \pm 10\%   (1\text{dB})  \underline{\leq} 200\text{MHz};  (\text{sinewave relative to}  1   \text{kHz/into}  50  \pmb{\Omega}) \\ \end{split}$						
OFFSET	Units Range		Vpp, $\dot{V}$ rms, $dBm'$ ±5 Vpk AC + DC (into $50\Omega$ ); ±10Vpk AC + DC (open circuit)						
WAVEFORM	Accuracy Impedance		$\pm$ (1% of setting + 5mV + 0.5% of amplitude) 50 $\Omega$ typical (fixed); > 10M $\Omega$ (output disabled)						
OUTPUT	Protection Ground Isolation		Short-circuit protected; Overload relay automatically disables main output 42Vpk max (MFG-2220HM excluded)						
SYNC OUTPUT	Range Impedance Ground Isolation		TTL-compatible into>1k $\Omega$ 50 $\Omega$ standard 42Vpk max (MFG-2220HM excluded)						
SINE WAVE CHARACTERISTICS (3)	Harmonic Distortion  Total Harmonic Distortion		-60 dBc DC ~ 200kHz, Ampl > 0.1 Vpp -55 dBc 200kHz ~ 1 MHz, Ampl > 0.1 Vpp; -45 dBc 1MHz ~ 10 MHz, Ampl > 0.1Vpp; -35 dBc 10MHz ~ 30MHz, Ampl > 0.1Vpp; -27 dBc 30MHz ~ 60MHz, Ampl > 0.1Vpp MFG-2220HM:<-60 dBc <200kHz; <-55 dBc 200kHz ~ 1 MHz; <-45 dBc 1MHz ~ 10 MHz; <-35 dBc 10MHz ~ 30MHz; <-30 dBc 30MHz ~ 200MHz; (at 1Vpp/into 50Ω without DC offset) < 0.1% (Ampl>1Vpp) DC~100 kHz						
SQUARE WAVE	Rise/Fall Time		<15ns ; N	1FG-2220HM:<6ns					
CHARACTERISTICS	Overshoot Asymmetry		<5% 1% of period +5 ns						
	Asymmetry Variable duty Cycle Jitter		0.01% to 99.99% (limited by the current frequency setting) 20ppm +500ps(4)						
RAMP CHARACTERISTICS	Linearity Variable Symmetry		< 0.1% of peak output 0% ~ 100%						
PULSE CHARACTERISTICS	Frequency Pulse Width Variable duty Cycle Overshoot Jitter		1uHz ~ 25MHz ≥ 20nS; MFG-2220HM≥10nS (limited by the current frequency setting) 0.01% ~ 99.99% (limited by the current frequency setting) <5% 20ppm + 500ps(4)						
PULSE GENERAT	OR								
PULSE GENERATOR			$\label{eq:local_problem} \begin{split} &1 \text{mVpp} \sim 2.5 \text{ Vpp (into } 50 \Omega) \text{ ; } 2 \text{mVpp} \sim 5 \text{ Vpp (open-circuit)} \\ &\pm 1 \text{ Vpk } AC + DC \text{ (into } 50 \Omega) \text{ ; } \pm 2 \text{Vpk } AC + DC \text{ (Open circuit)} \\ &1  UHZ \sim 25 \text{MHz} \\ &20 \text{nS} \sim 999.7 \text{ks (limited by the current frequency setting)} \\ &0.1\% \sim 99.9\% \text{ (limited by the current frequency setting)} \\ &10 \text{nS} \sim 20 \text{S (1ns resolution) (limited by the current frequency and pulse width settings)} \\ &<5\% \\ &100 \text{ppm} + 500 \text{ps}(4) \end{split}$						
RF GENERATOR	jittei		100bbttl	- 200h2( <del>4</del> )					
ARBITRARY FUNCTIONS	ARB function Sample Rate Repetition Rate Waveform Length Amplitude Resolution User-defined output sec Jitter	tion	Built-in 200 MSa/ 100MHz 16k point 14 bits From poin 20ppm +5	s nt 2~16384					

SPECIFICATION	S	
FREQUENCY	Range	Sine: 1uHz~160MHz(DDS)/1uHz~60MHz(ARB) for MFG-2XXXMF; 1uHz~320MHz(DDS)/
CHARACTERISTICS	-	1uHz~60MHz(ARB) for MFG-2XXXMR
	Resolution	Square: 25MHz(max); Triangle, Ramp: 1MHz
	Accuracy Stability	±20 ppm
	Aging Tolerance	±1 ppm, per 1 year ≤1 µHz
OUTPUT	Amplitude(into 50Ω)	1mVpp to 2 Vpp (MFG-2XXXMF);1mVpp to 1 Vpp (MFG-2XXXMR)
CHARACTERISTICS(2)	Accuracy	$\pm 2\%$ of setting $\pm 1$ mVpp(at 1 kHz/into $\pm 50$ $\Omega$ without DC offset)
	Resolution Flatness	1mV or 3 digits ±1%(0.1dB) ≤1MHz; ±3%(0.3dB) ≤50 MHz; ±10%(0.9dB) ≤160MHz; ±35%(3.5dB) ≤320MHz
	i iauress	(sinewave relative to 1 kHz/into $50\Omega$ )
OFFSET		$\pm 1$ Vpk AC +DC (into $50\Omega$ ); $\pm 2$ Vpk AC +DC (Open circuit)
WAVEFORM OUTPUT SINE WAVE	Impedance Harmonic Distortion	50Ω typical(fixed); >10MΩ (output disabled) -60 dBc <200kHz; -55 dBc 200kHz~1 MHz; -45 dBc 1MHz~10 MHz; -30 dBc 10MHz~320MHz
CHARACTERISTICS(3)	Total Harmonic Distortion	< 0.1% (Ampl>1Vpp) DC~100 kHz
SQUARE WAVE	Rise/Fall Time	<15ns
CHARACTERISTICS	Overshoot Asymmetry	<5% 1% of period +5 ns
	Variable duty Cycle	0.01% to 99.99%(limited by the current frequency setting)
RAMP	Jitter Linearity	20ppm+500ps(4)
CHARACTERISTICS	Variable Symmetry	< 0.1% of peak output 0% to 100%
MODULATION/	Modulation Type	AM,FM,PM,FSK,PWM (The detail same as CH1 modulation specification)
SWEEP	Sweep type Source	Frequency INT/EXT (INT only for AM,FM,PM, PWM)
	Modulating Frequency	Sine-DDS 5us~327.68mS (Resolution:5uS); Sine-ARB 2mHz~20kHz (Resolution:1mHz)
PSK	Carrier Waveforms Modulating Waveforms	Sine-DDS 50% duty cycle square
(MFG-2220HM also provided)	Internal Frequency	2 mHz to 1 MHz
•	Phase Range Source	0° ~ 360.0° Internal / External
ASK	Source Carrier Waveforms	Sine-DDS
(MFG-2220HM also	Modulating Waveforms	50% duty cycle square
provided)	Internal Frequency Amplitude Range	2 mHz to 1 MHz 1mVpp to 10Vpp
	Source	Internal / External
POWER AMPLIFI		
POWER AMPLIFIER	Input Impedance Input Voltage	10KΩ 1.25Vpmax
	Working Mode Gain	Constant Voltage 20dB
	Output Power (RL=8Ω) Output Voltage	20W (Square) 12.5Vpmax
	Output Current	1.6Amax <2.5uS
	Rise/Fall Time Full Power Bandwidth	5Hz ~ 100kHz
	Overshoot Total Harmonic Ddistortion	5% < 0.1% (Ampl >1Vpp); 20Hz ~ 20 kHz
	Ground Isolation	42Vpk max
ADVANCED FUN		
AM MODULATION	Carrier Waveforms Modulating Waveforms	Sine, Square, Triangle, Ramp, Pulse, Arb Sine, Square, Triangle, Upramp, Dnramp
	Modulating Frequency	2mHz ~ 20kHz; MFG-2220HM: 2mHz ~ 50kHz(Int); DC ~ 20kHz; MFG-2220HM: DC ~ 50kHz (Ext)
	Depth Source	0% ~ 120.0% Internal / External
FM MODULATION	Carrier Waveforms	Sine, Square, Triangle, Ramp
	Modulating Waveforms Modulating Frequency	Sine, Square, Triangle, Upramp, Dnramp 2mHz ~ 20kHz ; MFG-2220HM : 2mHz ~ 50kHz (Int) ; DC ~ 20kHz ; MFG-2220HM : DC ~ 50kHz (Ext)
	Peak Deviation Source	DC to max frequency ; MFG-2220HM: DC ~ 0.5*max frequency Internal / External
PM		'
	Carrier Waveforms	Sine, Square, Triangle, Ramp
	Modulating Waveforms	Sine, Square, Triangle, Upramp, Dnramp
	Modulating Waveforms Modulation Frequency Phase Deviation	Sine, Square, Triangle, Upramp, Dnramp  2mHz ~ 20kHz; MFG-2220HM: 2mHz ~ 50kHz(Int); DC ~ 20kHz; MFG-2220HM: DC ~ 50kHz (Ext)  0° ~ 360.0°
SUM	Modulating Waveforms Modulation Frequency Phase Deviation Source	Sine, Square, Triangle, Upramp, Dnramp 2mHz ~ 20kHz ; MFG-2220HM : 2mHz ~ 50kHz (Int) ; DC ~ 20kHz ; MFG-2220HM : DC ~ 50kHz (Ext) 0° ~ 360.0° Internal / External
SUM	Modulating Waveforms Modulation Frequency Phase Deviation Source Carrier Waveforms Modulating Waveforms	Sine, Square, Triangle, Upramp, Dnramp  2mHz ~ 20kHz; MFG-2220HM: 2mHz ~ 50kHz(Int); DC ~ 20kHz; MFG-2220HM: DC ~ 50kHz (Ext)  0° ~ 360.0°  Internal / External  Sine, Square, Triangle, Ramp; MFG-2220HM: Sine, Square, Triangle, Pulse, Ramp, Noise Sine, Square, Triangle, Upramp, Dnramp
SUM	Modulating Waveforms Modulation Frequency Phase Deviation Source Carrier Waveforms Modulating Waveforms Modulation Frequency	Sine, Square, Triangle, Upramp, Dnramp  2mHz ~ 20kHz; MFG-2220HM: 2mHz ~ 50kHz(Int); DC ~ 20kHz; MFG-2220HM: DC ~ 50kHz (Ext)  0° ~ 360.0°  Internal / External  Sine, Square, Triangle, Ramp; MFG-2220HM: Sine, Square, Triangle, Pulse, Ramp, Noise  Sine, Square, Triangle, Upramp, Dnramp  2mHz ~ 20kHz; MFG-2220HM: 2mHz ~ 50kHz(Int); DC ~ 20kHz; MFG-2220HM: DC ~ 50kHz (Ext)
SUM	Modulating Waveforms Modulation Frequency Phase Deviation Source Carrier Waveforms Modulating Waveforms	Sine, Square, Triangle, Upramp, Dnramp  2mHz ~ 20kHz; MFG-2220HM: 2mHz ~ 50kHz(Int); DC ~ 20kHz; MFG-2220HM: DC ~ 50kHz (Ext)  0° ~ 360.0°  Internal / External  Sine, Square, Triangle, Ramp; MFG-2220HM: Sine, Square, Triangle, Pulse, Ramp, Noise Sine, Square, Triangle, Upramp, Dnramp
SUM	Modulating Waveforms Modulation Frequency Phase Deviation Source Carrier Waveforms Modulating Waveforms Modulation Frequency SUM Depth Source Carrier Waveforms	Sine, Square, Triangle, Upramp, Dnramp  2mHz ~ 20kHz; MFG-2220HM: 2mHz ~ 50kHz(Int); DC ~ 20kHz; MFG-2220HM: DC ~ 50kHz (Ext)  0° ~ 360.0°  Internal / External  Sine, Square, Triangle, Ramp; MFG-2220HM: Sine, Square, Triangle, Pulse, Ramp, Noise  Sine, Square, Triangle, Upramp, Dnramp  2mHz ~ 20kHz; MFG-2220HM: 2mHz ~ 50kHz(Int); DC ~ 20kHz; MFG-2220HM: DC ~ 50kHz (Ext)  0% ~ 100.0%  Internal / External  Square
	Modulating Waveforms Modulation Frequency Phase Deviation Source Carrier Waveforms Modulating Waveforms Modulation Frequency SUM Depth Source Carrier Waveforms Modulating Waveforms Modulating Waveforms Modulating Waveforms Modulation Frequency	Sine, Square, Triangle, Upramp, Dnramp  2mHz ~ 20kHz; MFG-2220HM: 2mHz ~ 50kHz(Int); DC ~ 20kHz; MFG-2220HM: DC ~ 50kHz (Ext) 0' ~ 360.0'  Internal / External  Sine, Square, Triangle, Ramp; MFG-2220HM: Sine, Square, Triangle, Pulse, Ramp, Noise Sine, Square, Triangle, Upramp, Dnramp  2mHz ~ 20kHz; MFG-2220HM: 2mHz ~ 50kHz(Int); DC ~ 20kHz; MFG-2220HM: DC ~ 50kHz (Ext) 0% ~ 100.0%  Internal / External  Square Sine, Square, Triangle, Upramp, Dnramp  2mHz ~ 20kHz; MFG-2220HM: 2mHz ~ 50kHz(Int); DC ~ 20kHz; MFG-2220HM: DC ~ 50kHz (Ext)
	Modulating Waveforms Modulation Frequency Phase Deviation Source Carrier Waveforms Modulating Waveforms Modulation Frequency SUM Depth Source Carrier Waveforms Modulating Waveforms Modulating Waveforms Modulation Frequency Phase Deviation	Sine, Square, Triangle, Upramp, Dnramp  2mHz ~ 20kHz; MFG-2220HM: 2mHz ~ 50kHz(Int); DC ~ 20kHz; MFG-2220HM: DC ~ 50kHz (Ext)  0° ~ 360.0°  Internal / External  Sine, Square, Triangle, Ramp; MFG-2220HM: Sine, Square, Triangle, Pulse, Ramp, Noise  Sine, Square, Triangle, Upramp, Dnramp  2mHz ~ 20kHz; MFG-2220HM: 2mHz ~ 50kHz(Int); DC ~ 20kHz; MFG-2220HM: DC ~ 50kHz (Ext)  0% ~ 100.0%  Internal / External  Square  Sine, Square, Triangle, Upramp, Dnramp  2mHz ~ 20kHz; MFG-2220HM: 2mHz ~ 50kHz(Int); DC ~ 20kHz; MFG-2220HM: DC ~ 50kHz (Ext)  0% ~ 100.0% pulse width
	Modulating Waveforms Modulation Frequency Phase Deviation Source Carrier Waveforms Modulating Waveforms Modulation Frequency SUM Depth Source Carrier Waveforms Modulating Waveforms Modulating Waveforms Modulating Waveforms Modulation Frequency	Sine, Square, Triangle, Upramp, Dnramp  2mHz ~ 20kHz; MFG-2220HM: 2mHz ~ 50kHz(Int); DC ~ 20kHz; MFG-2220HM: DC ~ 50kHz (Ext) 0' ~ 360.0'  Internal / External  Sine, Square, Triangle, Ramp; MFG-2220HM: Sine, Square, Triangle, Pulse, Ramp, Noise Sine, Square, Triangle, Upramp, Dnramp  2mHz ~ 20kHz; MFG-2220HM: 2mHz ~ 50kHz(Int); DC ~ 20kHz; MFG-2220HM: DC ~ 50kHz (Ext) 0% ~ 100.0%  Internal / External  Square Sine, Square, Triangle, Upramp, Dnramp  2mHz ~ 20kHz; MFG-2220HM: 2mHz ~ 50kHz(Int); DC ~ 20kHz; MFG-2220HM: DC ~ 50kHz (Ext)
PWM	Modulating Waveforms Modulation Frequency Phase Deviation Source Carrier Waveforms Modulating Waveforms Modulation Frequency SUM Depth Source Carrier Waveforms Modulating Waveforms Modulating Waveforms Modulation Frequency Phase Deviation Source Carrier Waveforms Modulating Waveforms Modulating Waveforms	Sine, Square, Triangle, Upramp, Dnramp  2mHz ~ 20kHz; MFG-2220HM: 2mHz ~ 50kHz(Int); DC ~ 20kHz; MFG-2220HM: DC ~ 50kHz (Ext) 0° ~ 360.0°  Internal / External  Sine, Square, Triangle, Ramp; MFG-2220HM: Sine, Square, Triangle, Pulse, Ramp, Noise Sine, Square, Triangle, Upramp, Dnramp  2mHz ~ 20kHz; MFG-2220HM: 2mHz ~ 50kHz(Int); DC ~ 20kHz; MFG-2220HM: DC ~ 50kHz (Ext) 0% ~ 100.0%  Internal / External  Square Sine, Square, Triangle, Upramp, Dnramp  2mHz ~ 20kHz; MFG-2220HM: 2mHz ~ 50kHz(Int); DC ~ 20kHz; MFG-2220HM: DC ~ 50kHz (Ext) 0% ~ 100.0% pulse width Internal / External  Sine, Square, Triangle, Ramp, Pulse 50% duty cycle square
PWM	Modulating Waveforms Modulation Frequency Phase Deviation Source Carrier Waveforms Modulating Waveforms Modulation Frequency SUM Depth Source Carrier Waveforms Modulating Waveforms Modulating Waveforms Modulation Frequency Phase Deviation Source Carrier Waveforms Modulating Waveforms Internal Frequency Fr	Sine, Square, Triangle, Upramp, Dnramp  2mHz ~ 20kHz; MFG-2220HM: 2mHz ~ 50kHz(Int); DC ~ 20kHz; MFG-2220HM: DC ~ 50kHz (Ext) 0° ~ 360.0°  Internal / External  Sine, Square, Triangle, Ramp; MFG-2220HM: Sine, Square, Triangle, Pulse, Ramp, Noise  Sine, Square, Triangle, Upramp, Dnramp  2mHz ~ 20kHz; MFG-2220HM: 2mHz ~ 50kHz(Int); DC ~ 20kHz; MFG-2220HM: DC ~ 50kHz (Ext) 0% ~ 100.0%  Internal / External  Square  Sine, Square, Triangle, Upramp, Dnramp  2mHz ~ 20kHz; MFG-2220HM: 2mHz ~ 50kHz(Int); DC ~ 20kHz; MFG-2220HM: DC ~ 50kHz (Ext) 0% ~ 100.0% pulse width Internal / External  Sine, Square, Triangle, Ramp, Pulse 50% duty cycle square 2 mHz to 1 MHz 1 \( \mu \text{Hz} \text{to max frequency} \)
PWM	Modulating Waveforms Modulation Frequency Phase Deviation Source Carrier Waveforms Modulating Waveforms Modulation Frequency SUM Depth Source Carrier Waveforms Modulating Waveforms Modulating Waveforms Modulation Frequency Phase Deviation Source Carrier Waveforms Modulating Waveforms Modulating Waveforms Internal Frequency Frequency Range Source	Sine, Square, Triangle, Upramp, Dnramp  2mHz ~ 20kHz; MFG-2220HM: 2mHz ~ 50kHz(Int); DC ~ 20kHz; MFG-2220HM: DC ~ 50kHz (Ext) 0° ~ 360.0°  Internal / External  Sine, Square, Triangle, Ramp; MFG-2220HM: Sine, Square, Triangle, Pulse, Ramp, Noise Sine, Square, Triangle, Upramp, Dnramp  2mHz ~ 20kHz; MFG-2220HM: 2mHz ~ 50kHz(Int); DC ~ 20kHz; MFG-2220HM: DC ~ 50kHz (Ext) 0% ~ 100.0%  Internal / External  Square Sine, Square, Triangle, Upramp, Dnramp  2mHz ~ 20kHz; MFG-2220HM: 2mHz ~ 50kHz(Int); DC ~ 20kHz; MFG-2220HM: DC ~ 50kHz (Ext) 0% ~ 100.0% pulse width Internal / External  Sine, Square, Triangle, Ramp, Pulse 50% duty cycle square 2 mHz to 1 MHz 1 \( \mu \) Hz to max frequency Internal / External
PWM	Modulating Waveforms Modulation Frequency Phase Deviation Source Carrier Waveforms Modulating Waveforms Modulation Frequency SUM Depth Source Carrier Waveforms Modulating Waveforms Modulating Waveforms Modulation Frequency Phase Deviation Source Carrier Waveforms Modulating Waveforms Internal Frequency Frequency Range Source Waveforms Type	Sine, Square, Triangle, Upramp, Dnramp  2mHz ~ 20kHz; MFG-2220HM: 2mHz ~ 50kHz(Int); DC ~ 20kHz; MFG-2220HM: DC ~ 50kHz (Ext) 0° ~ 360.0°  Internal / External  Sine, Square, Triangle, Ramp; MFG-2220HM: Sine, Square, Triangle, Pulse, Ramp, Noise Sine, Square, Triangle, Upramp, Dnramp  2mHz ~ 20kHz; MFG-2220HM: 2mHz ~ 50kHz(Int); DC ~ 20kHz; MFG-2220HM: DC ~ 50kHz (Ext) 0% ~ 100.0%  Internal / External  Square Sine, Square, Triangle, Upramp, Dnramp  2mHz ~ 20kHz; MFG-2220HM: 2mHz ~ 50kHz(Int); DC ~ 20kHz; MFG-2220HM: DC ~ 50kHz (Ext) 0% ~ 100.0% pulse width Internal / External  Sine, Square, Triangle, Ramp, Pulse 50% duty cycle square 2 mHz to 1 MHz 1 \( \mu \) Hz to max frequency Internal / External  Sine, Square, Triangle, Ramp Linear or Logarithmic
PWM	Modulating Waveforms Modulation Frequency Phase Deviation Source Carrier Waveforms Modulating Waveforms Modulation Frequency SUM Depth Source Carrier Waveforms Modulating Waveforms Modulating Waveforms Modulation Frequency Phase Deviation Source Carrier Waveforms Modulating Waveforms Internal Frequency Frequency Range Source Waveforms	Sine, Square, Triangle, Upramp, Dnramp  2mHz ~ 20kHz; MFG-2220HM: 2mHz ~ 50kHz(Int); DC ~ 20kHz; MFG-2220HM: DC ~ 50kHz (Ext)  0° ~ 360.0°  Internal / External  Sine, Square, Triangle, Ramp; MFG-2220HM: Sine, Square, Triangle, Pulse, Ramp, Noise  Sine, Square, Triangle, Upramp, Dnramp  2mHz ~ 20kHz; MFG-2220HM: 2mHz ~ 50kHz(Int); DC ~ 20kHz; MFG-2220HM: DC ~ 50kHz (Ext)  0% ~ 100.0%  Internal / External  Square  Sine, Square, Triangle, Upramp, Dnramp  2mHz ~ 20kHz; MFG-2220HM: 2mHz ~ 50kHz(Int); DC ~ 20kHz; MFG-2220HM: DC ~ 50kHz (Ext)  0% ~ 100.0% pulse width  Internal / External  Sine, Square, Triangle, Ramp, Pulse  50% duty cycle square  2 mHz to 1 MHz  1 \( \mu \text{ Hz} \text{ to max frequency} \)  Internal / External  Sine, Square, Triangle, Ramp

SPECIFICATION:	S	
	Source Trigger Marker Source	Internal / External Single, External, Internal Marker signal on falling edge (programmable) Internal / External
BURST	Waveforms Frequency Pulse Count Start/Stop Phase Internal Frequency Gate Source Trigger Source	Sine, Square, Triangle, Ramp Max Frequency 25MHz 1~1000000 Cycles or intfinite -360.0° ~ +360.0° 1 us ~ 500 s External Trigger Single, External, Internal
TRIGGER DELAY	NCycle, Infinite	0s ~ 100 s
EXTERNAL TRIGGER INPUT	Type Input Level Slope Pulse Width Input Impedance	For FSK, Burst, Sweep TTL Compatibility Rising or Falling (Selectable) > 100ns $0$ , DC coupled
EXTERNAL MODULATION INPUT	Type Voltage Range Input Impedance Frequency Ground Isolation	For AM, FM, PM, SUM, PWM ±5V full scale 10kΩ DC ~ 20kHz(MFG-2220HM: DC ~ 50KHz) 42Vpk max(MFG-2220HM excluded)
TRIGGER OUTPUT	Type Level Pulse Width Maximum Rate Fan-out Impedance	For ARB, Burst, Sweep TTL Compatible into 50 Ω >450ns; MFG-2220HM:>100ns 1MHz >4 TTL Load 50 Ω Typical
REFERENCE INPUT (MFG-2220HM only)	Input Voltage Output Impedance Input Frequency Waveform	0.5Vpp to 5Vpp $1k\Omega, unbalanced ,AC coupled \\ 26.8436MHz\pm10Hz \\ Since or Square (50\pm5\% duty)$
REFERENCE OUTPUT (MFG-2220HM only)	Output Voltage Output Impedance Output Frequency	3.3Vpp square wave $5\Omega$ ,AC coupled 26.8436MHz
FREQUENCY COUNTER	Range Accuracy Time Base Resolution Input Impedance Sensitivity Ground Isolation	5Hz ~ 150MHz Time Base accuracy±1count $\pm 20$ ppm (23 °C $\pm 5$ °C) The maximum resolution is : 100nHz for 1Hz, 0.1Hz for 100MHz $1k\Omega/1$ pf $35mVrms \sim 30Vms$ (5Hz $\sim 150MHz$ ) $42Vpk$ max(MFG-2220HM excluded)
Dual Channel Function (CH1/CH2)	Phase Track Coupling Dsolink	-180° ~180° Synchronize phase CH2=CH1 Frequency (Ratio or Difference); Amplitude & DC Offset √
OTHER	Store/Recall Interface Display	10 Groups of Setting Memories LAN (MFG-22XX Series only), USB 4.3 inch TFT LCD, $480 \times 3$ (RGB) $\times$ 272
GENERAL SPECIFICATIONS	Power Source Power Amplifier Source Power Consumption Operating Environment  Operating Altitude Pollution Degree Storage Temperature Dimensions & Weight	AC 100–240V, 50–60Hz DIP switch, AC 100–120V/AC 220–240V, 50–60Hz (MFG-2120MA, MFG-2260MFA, MFG-2260MRA only) 30W or 80W (With power amplifier) Temperature to satisfy the specification : $18 \sim 28^{\circ}\text{C}$ ; Operating temperature : $0 \sim 40^{\circ}\text{C}$ ; Relative humidity: $\leq 80\%, 0 \sim 40^{\circ}\text{C}$ , $\leq 70\%, 35 \sim 40^{\circ}\text{C}$ ; Installation category : CAT II 2000 Meters IEC 61010 degree 2, Indoor use $-10 \sim 70^{\circ}\text{C}$ , Humidity : $\leq 70\%$ 266(W) x 107(H) x 293(D) mm ; Approx. 2.5kg

The specifications apply when the function generator is powered on for at least 30 minutes under +20°C~+30°C

Note: (1). A total of ten waveforms can be stored. (Every waveform can be composed of a maximum of 16k points)

(2). Add 1/10th of output amplitude and offset specification per °C for operation outside of 0°C to 28°C range
(1-year specification)

(3). DC offset set to zero

(4). Jitter specification for RF Generator: 20ppm +5ns
(5). Only Pluse channel support

Specifications subject to change without notice. MFG-2000GD2BH

OPPERING	MEODMATION			
ORDERING INFORMATION				
MFG-2110	10MHz Single Channel Arbitrary Function Generator with Pulse Generator			
MFG-2120	20MHz Single Channel Arbitrary Function Generator with Pulse Generator			
MFG-2120MA	20MHz Single Channel Arbitrary Function Generator with Pulse Generator, Modulation, Power Amplifier			
MFG-2130M	30MHz Single Channel Arbitrary Function Generator with Pulse Generator, Modulation			
MFG-2160MF	60MHz Single Channel Arbitrary Function Generator with Pulse Generator, Modulation, 160MHz RF Signal Generator			
MFG-2160MR	60MHz Single Channel Arbitrary Function Generator with Pulse Generator, Modulation, 320MHz RF Signal Generator			
MFG-2230M	30MHz Dual Channel Arbitrary Function Generator with Pulse Generator, Modulation			
MFG-2260M	60MHz Dual Channel Arbitrary Function Generator with Pulse Generator, Modulation			
MFG-2260MFA	60MHz Dual Channel Arbitrary Function Generator with Pulse Generator, Modulation, 160MHz RF Signal Generator, Power Amplifier			
MFG-2260MRA	60MHz Dual Channel Arbitrary Function Generator with Pulse Generator, Modulation, 320MHz RF Signal Generator, Power Amplifier			
MFG-2220HM	200MHz Dual Channel Arbitrary Function Generator with Pulse Generator, Modulation			

Quick Start Guide x 1, CD-ROM with MFG Software and User Manual x 1

GTL-101 BNC-Alligator test lead x 1 (MFG-2110/2120/

2120MA/2130M/2160MF/2160MR)

GTL-101 BNC-Alligator test lead x 2 (MFG-2230M/2260M/

2260MFA/2260MRA)

GTL-110 BNC cable x 2 (MFG-2220HM)

# OPTIONAL ASSESSORIES

GTL-246 USB Type A to Type B cable

#### FREE DOWNLOAD

Arbitrary Waveform Editing Software

# GOOD WILL INSTRUMENT CO., LTD.







